



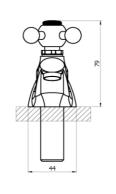


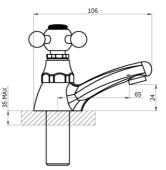


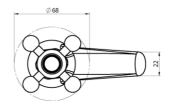
MERCIA TRADITIONAL 922089 – BASIN TAP PAIR











Features & Benefits	3
---------------------	---

I LAK	
Guarantee	
==	
!	
Single Flow	

L	1
w Pressure	Inlet





Specification				
Finish	Ch	Chrome		
Body	Br	Brass		
Fittings	Me	Metal backnut & washer		
Connection	1/2"	½" BSP threaded tail		
Min dynamic pressure 0.1				0.1
Max dynamic pressure 6				6
Max static pressure 16				16
Max water temperature 85°C				
Flow rates				
Pressure	0.1	0.5	1	3
L/min	9.1	28.5	41.5	73.7

Specification

All Pressures are in Bar.

Dimensions supplied are nominal and subject to tolerance.

Inclusion of aerator (if supplied) or restrictors (sold separately unless stated) will affect flow rate result.

Performance details are based on trials under test conditions and for guidance only.

The Company reserves the right to change product specification without prior notice.

_				•				
	$\boldsymbol{\cap}$	77	п	л	ca	т 1		r.
9	<u> </u>		41		uc		Lu,	-



Tested at 0.2 bar

COMAP UK Ltd. Unit C6, William Way, Moss Ind Est, St Helens Rd, Leigh. Lancashire. WN7 3PT www.comaptaps.co.uk

